

Project:		
Fixture Type:		
Location:		
Contact:		

7IN LED Edgelit Recessed Downlight

et location listed	PROGRESS LED	energy ENERGY
--------------------	--------------	------------------

P800005-009-30

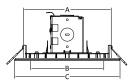
Images:

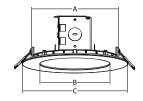
W



Dimensions:

- (A) Inside Diameter: 6"
- (D) Light Emitting Surface (LES): 4.5"
- (C) Outside Diameter: 7" Height: 3"





A: INSIDE DIAMETER B: LIGHT EMITTING SURFACE (LES) DIAMETER
C: OUTSIDE DIAMETER

Description:

Slim, low profile recessed downlight combines innovative technology, aesthetics, functionality and affordability. No housing or J-Box required for installation and wet location listed provides the ultimate flexibility. The low profile downlight is ideal for many residential, multi-family, commercial and hospitality applications. Featuring a detachable driver box, which can be mounted remotely for shallow ceiling installations. Energy efficient design provides up to a 75% energy savings and up to 54,000 hours of LED life. Flicker free dimming down to 10% with many Forward Phase (Triac) and Electronic Low Voltage (ELV) dimmers.

Specifications:

- Brushed Nickel (-009) (Painted)
- · Die-cast aluminum construction
- · White Polycarbonate lens
- Slim, low profile recessed downlight combines innovative technology, aesthetics, and
- · No housing or J-Box required for installation
- Featuring a detachable driver box, which can be mounted remotely for shallow ceiling installations
- · IC rated and Air-Tight
- · Flicker free dimming down to 10% with many Forward Phase (Triac) and Electronic Low Voltage (ELV) dimmers
- Energy efficient design provides up to a 75% energy savings and up to 54,000 hours of
- · Dimmable to 10% brightness (See Dimming Notes)
- · ENERGY STAR® qualified
- Meets California Title 24 JA8-2016

Performance:

Number of Modules	1
Input Power	12.1w
Input Voltage	120 V
Input Frequency	60 Hz
Lumens/LPW	860/72.3 (LM-79)
ССТ	3000 K
CRI	90 CRI
Life (hours)	54,000 (L70/TM-21)
EMI/RFI	FCC Title 47, Part 15 Class B
Min. Start Temp	-30 °C
Warranty	5 year warranty
Labels	cCSAus Wet location listed
	ENERGY STAR® qualified
	Meets California Title 24 JA8-2016



7IN LED Edgelit Recessed Downlight



Photometrics: P800005-009-30

ELECTRICAL DATA P800005-009-30

Input Voltage 120 V
Input Frequency 60 Hz
Input Current 0.1 A
Input Power 12.1
Power Factor 0.99
THD <20%

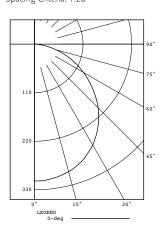
FCC FCC Title 47, Part 15 Class B

Operating Temperature $-30 \, ^{\circ}\text{C}$ to $30 \, ^{\circ}\text{C}$ Dimming Yes*

*See Dimming Notes for more information

P800005-009-30

LED Light Engine: 3000 K 90 CRI System Wattage: 12.1 Fixture delivered lumens: 860 Fixture Efficacy: 72.3 Spacing Criteria: 1.26



CANDELA DISTRIBUTION

DEG	CANDELA	LUMENS
0	310	
5	309	29
15	299	84
25	278	128
35	246	154
45	204	157
55	154	137
65	103	102
75	52	55
85	11	13
90	0	

ZONAL LUMEN SUMMARY			
ZONE	LUMENS	%FIXT	
0-30	242	28.1	
0-40	396	46.0	
0-60	690	80.2	
0-90	860	100.0	
90-180	0	0.0	
0-180	860	100.0	



7IN LED Edgelit Recessed Downlight



P800005-009-30

Dimming Notes:

P800005 is designed to be compatible with many ELV and Triac/Forward Phase controls.

The following is a partial list of known compatible dimmer controls.

Dimming Controls

Lutron - NTEVL-300

Lutron - DVELV-300P

Lutron - MAELV-601

Lutron - DVCL-253P

Lutron - Caseta Wireless

Lutron - AYCL-153P

Leviton - 6672

Leviton - 6674

Leviton - AWSMT-EAW

Dimming capabilities will vary depending on the dimmer control, load, and circuit installation. Always refer to dimmer manufacturer instructions or a controls specialist for specific requirements.

Dimmer control brand names where identified above are trade names or registered trademarks of each respective company.